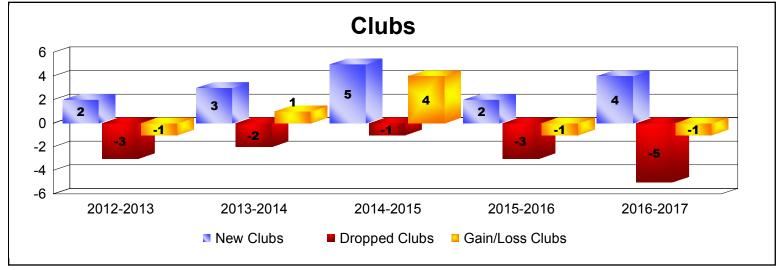
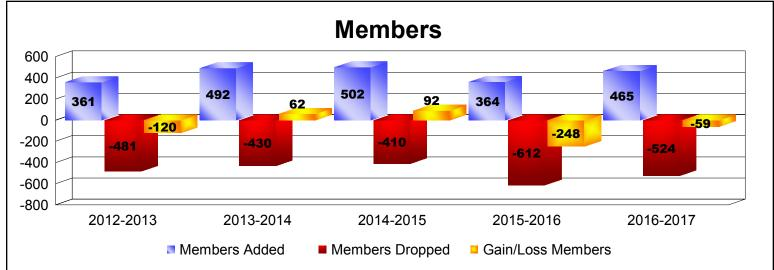
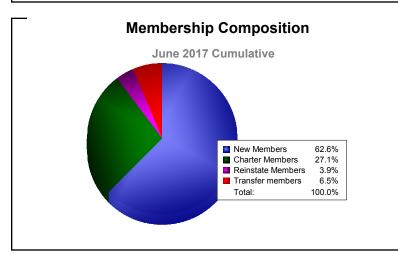
District 108 L

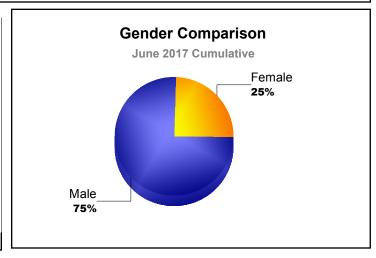
As of June 2017 Cumulative

Year	New Clubs	Dropped Clubs	Gain/ Loss Clubs	New Members	Charter Members	Reinstate Members	Transfer Members	Total Member Added	Total Members Dropped	Gain/ Loss Members
2012-2013	2	-3	-1	245	64	20	32	361	-481	-120
2013-2014	3	-2	1	356	81	12	43	492	-430	62
2014-2015	5	-1	4	338	122	18	24	502	-410	92
2015-2016	2	-3	-1	250	49	13	52	364	-612	-248
2016-2017	4	-5	-1	291	126	18	30	465	-524	-59
Average	3	-3	0	296	88	16	36	437	-491	-55









MBR0065 Page 1 of 1 7/21/2017 12:49:37PM